

BOTTOM MOUNT REACH-IN REFRIGERATOR

Bottom Mount Condensing Unit

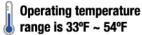
Project Name:	
Project Location:	
Model #:	Quantity:
Available Warehouse:	

EB Series

Model: EBWR1











Refrigeration System

- · Bottom mounted, self-contained and fully detachable Blizzard R290 condensing unit uses environmentally friendly, EPA-compliant R290 refrigerant with zero (0) Ozone Depletion Potential (ODP) and three (3) Global Warming Potential (GWP). Blizzard R290 is easily replaceable and requires no on-site brazing.
- · Electronically commutated (ECM) fan motors achieve rapid cooling with less energy consumption.
- · Full-length air duct system and airflow guard ensure optimal circulation of cold air.
- · Time-initiated and temperature-terminated auto defrost cycle for seamless operation.
- · Large capacity, corrosion-resistant condenser and evaporator coils.
- · Self-maintaining, energy-efficient condensate drain pan requires no external drains or electric heaters.
- · High performance, auto-reverse condenser fan motor supports compressor ventilation and condenser coil cleaning. Refer to owner's manual for full maintenance instructions.
- · Pressure relief devices allow smooth access to cabinet interior when reopening doors.
- · Pre-wired and ready to plug, 115V/60Hz/1Ph, NEMA 5-15P.

Cabinet Construction

- · Heavy duty stainless steel interior / exterior with rounded corners for a hazard-free workspace.
- · Galvanized steel top, bottom and rear.
- · 2.5" thick high density polyurethane insulation.
- · Deeper cabinet interior for more storage options.
- · Four 5" swivel casters with locks on front set and two front leg stabilizers.

Lighting

· Energy efficient silicone coated and shatter-proof LED lighting provides bright, high color illumination with low heat output.

Doors

- · Heavy duty stainless steel interior / exterior.
- · 2.5" thick high density polyurethane insulation.
- · Frame heaters prevent exterior moisture build up.
- · Self-closing with adjustable torsion system for a positive seal.
- · Snap-in magnetic door gasket make cleaning and replacement an easy process.
- · High strength, recessed door handles.
- \cdot Pre-installed door locks keep your items safe from theft.
- · Field reversible.

Shelving

- · Three epoxy coated, steel wire shelves per section.
- · Height adjustable stainless steel clips.

Temperature Control

- · Multi-function digital controller with easy to read LED display.
- Factory preset temperature, 35°F. Temperature setting range from 33°F to 54°F.
- · Audible overheat protection alarm for compressor and condenser coil.

Options

- · Additional shelving.
- · 3" swivel casters with locks.
- \cdot 3.5" 6" height-adjustable and interchangeable legs
- · Left hinged door.
- · Mounting rack assembly for standard full-size sheet pans.

















Please visit our website for updated Energy Efficiency information

Ref/	Danus	Capacity	Shelves Refrigerant	Chabusa	Chabias	Defrie and	Power	up	Power	A	A	Crated	Exterior D	imensions	
Frz/Dual Doors	Doors	Cu. Ft.		Ketrigerant	HP	V-Hz-Ph	Amps	Weight	L	D	H*				
REF	1	23	3	R-290	1/4+	115-60-1	2.5	341 lbs (155kg)	29.25" (743mm)	33.125" (841mm)	77" (1956mm)				



BOTTOM MOUNT REACH-IN REFRIGERATORBottom Mount Condensing Unit

Model: EBWR1 EB Series

DIMENSIONAL DATA

External Dimensions	L	29.25" (743mm)		
	D	33.125" (841mm)		
	H*	77" (1956mm)		
Crated Weight		341 lbs. (155kg)		
Doors/Drawers/Lids		1		
Max Weight Support (LBS)		-		

STORAGE DATA

Net Capacity Cu. Ft. ►	23
Shelves	3
Barrels	-
20 oz. Bottles	-
12 oz. Bottles	-
12 oz. Cans	-
8" Mugs	-
# of Pans (Top)	-
# of Pans (Drawer)	-
Dividers	-
Trays	-

ELECTRICAL DATA

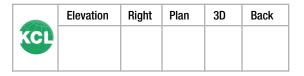
Voltage	115-60-1
Full Load Amperage	2.5
Feed Wires with Ground	3
Cord Length	9ft
NEMA Plug Type	(i) NEMA 5-15P

REFRIGERATION DATA

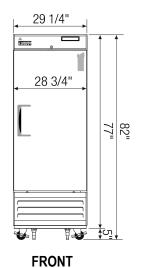
Compressor Mounting	Bottom
Refrigerant	R-290
Compressor HP	1/4+
BTU/HR [†]	1852

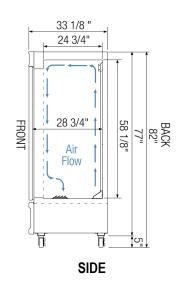
KEY

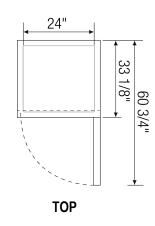
R REF F FRZ DUAL	Refrigerator Refrigerator Freezer Freezer REF/FRZ Combo	D L H FD SD	Door Lid Half Door Full Door Solid Door
DUNL	TILI / I TIZ GUITIDU	OD O	Juliu Duul
DR	Drawer	GD	Glass Door



PLAN VIEW







ACCESSORIES & OPTIONS

Part Number	Description
Additional Shelving	Contact Everest Refrigeration for more information.
AJL03-00	Interchangeable Leg for Caster
CASA3-01	3" Overall Height Caster Assembly - (2) Front (2) Rear
Left Hinged Door	Contact Everest Refrigeration for more information.
SMRA01-00	Sheet Mounting Rack Assembly