# SIDE MOUNT SANDWICH PREP. TABLE SIDE MOUNTED CONDENSING UNIT



# EPR2





# **EP Series**

### **Refrigeration System**

· Side mounted, self-contained and fully detachable Blizzard R290 condensing unit uses environmentally friendly, EPA-compliant R290 refrigerant with zero (0) Ozone Depletion Potential (ODP) and three (3) Global Warming Potential (GWP). Blizzard R290 is easily replaceable and requires no on-site brazing.

· Electronically commutated (ECM) fan motors achieve rapid cooling with less energy consumption.

- · Full-length air duct ensures optimal cold air circulation.
- · Time-initiated and temperature-terminated auto defrost cycle for seamless operation. · Large capacity, corrosion-resistant condenser and evaporator coils.

Self-maintaining, energy-efficient condensate drain pan requires no external drains or electric heaters.

· High performance, auto-reverse condenser fan motor supports compressor ventilation and condenser coil cleaning.

- · Pressure relief devices allow rapid cabinet re-entry.
- Pre-wired and ready to plug, 115V/60Hz/1Ph, NEMA 5-15P.

### **Cabinet Construction**

· Heavy duty stainless steel interior / exterior with rounded corners for a hazard-free workspace.

- · Open spaced interior with no walls between cabinet compartments.
- · Vented stainless steel panel between top pan area and cabinet catches food debris. · 16 gauge, high quality stainless steel worktop, lid and hood.
- · Galvanized steel bottom and rear.
- · 2.5" thick high density polyurethane insulation.
- · Four 5" swivel casters with locks on front set.

### Lighting

· Energy efficient silicone coated and shatter-proof LED lighting provides bright, high color illumination with low heat output.

### Doors

- · Heavy duty stainless steel interior / exterior.
- · 2.5" thick high density polyurethane insulation.
- · Frame heaters prevent exterior moisture build up.
- $\cdot$  Self-closing with adjustable torsion system for a positive seal.
- · Snap-in magnetic door gasket make cleaning and replacement an easy process.
- · High strength, recessed door handles.

### **Preparation Area**

- NSF certified polycarbonate 6" deep pans (see table for size and quantity).
- $\cdot$  1/2" thick, foam insulated lid keeps top pan area cold and prevents moisture build-up. · 12 1/4" deep cutting board is removable for ease of cleaning.

### Shelving

- · Two epoxy coated, steel wire shelves per section.
- · Height adjustable stainless steel clips.

### **Temperature Control**

- · Multi-function digital controller with easy to read LED display.
- · Factory preset temperature, 35°F. Temperature setting range from 33°F to 54°F.
- · Audible overheat protection alarm for compressor and condenser coil.

### Options

- ·NSF certified stainless steel double overshelf.
- · Additional shelving.
- · 3" swivel casters with locks.
- $\cdot$  3.5" 6" height-adjustable and interchangeable legs.



Туре	Doors	Capacity Cu. Ft.	# of Pans	Shelves	Refrigerant	HP	Power V-Hz-Ph	Amps	Crated Weight	Exterior Dimensions		
.,,,,,,,,,,,,,,,,,,,,,,,,,,,,,,,,,,,,,,										L	D	Н*
REF	2	13	1/6x12	4	R-290	1/4+	115-60-1	3.5	326 lbs	47.5"	31.5"	37.5"

(†) Based on evaporating temperature of 23°F (-5°C) & condensing temperature of 131°F (55°C). () Product capacity is calculated based on standard industry figures. (\*) Reference plan view for clarification on caster/unit height. If dimensions and capacity are critical, please contact Everest Refrigeration. Blizzard R290 replacement is at the sole discretion of Everest Refrigeration. Specifications subject to change without notic

# SIDE MOUNT SANDWICH PREP. TABLE SIDE MOUNTED CONDENSING UNIT



# EPR2

# **EP Series**

## **DIMENSIONAL DATA**

DIMENSIONAL DATA							
	L	47.5 in.					
External Dims.	D	31.5 in.					
	H*	37.5 in.					
Crated Weight		326 lbs.					
Doors/Drawers/I	lids	2					
Max Weight Sup	port	-					
STORAGE DATA							
Net Capacity Cu.	Ft. 🏲	13					
Shelves		4					
Barrels		-					
20 oz. Bottles		-					
12 oz. Bottles		_					
12 oz. Cans		-					
8" Mugs		-					
11 ( D ( T )		-					
# of Pans (Top)							
# of Pans (Top) # of Pans (Drawe	er)	1/6x12					
· · ·	er)	1/6x12 -					

115-60-1

🕩 NEMA 5-15P

3.5A

3

9ft

Side

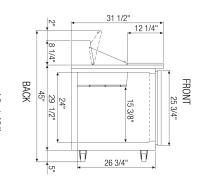
1/4+

N/A

R-290

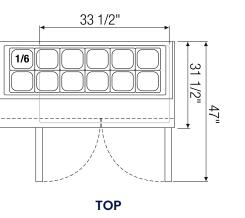
# 47 1/2" $1 \sqrt[4]{1} \sqrt[4]{1}$

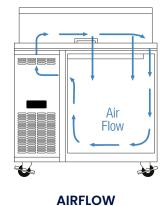
**PLAN VIEW** 



FRONT

SIDE





**ACCESSORIES & OPTIONS** 

- Additional Shelving
- AJL03-00
- CASA3-01
- OS26-00
- Contact Everest Refrigeration for more information.
- Interchangeable Leg for Caster (Optional)
- 3" Overall Height Caster Assembly (2) Front (2) Rear
- Double overshelf (45" L x 13.5" D x 46" H). Adds 31" of height to unit.

KEY

BTU/HR<sup>†</sup>

**ELECTRICAL DATA** 

Full Load Amperage

Feed Wires w/ Ground

**REFRIGERATION DATA** 

Voltage

Cord Length

Compressor

Refrigerant

Compressor HP

NEMA Plug Type

D L H FD SD GD	Lic Ho Fu So	oor 1 11f Door 11 Door 11id Door ass Door	R REF F FRZ DUAL DR	Refrigerator Refrigerator Freezer Freezer REF/FRZ Combo Drawer			
		Elevation	Right	Plan	3D	Back	
KC							

(†)Based on evaporating temperature of 23°F (-5°C) & condensing temperature of 131°F (55°C). (►) Product capacity is calculated based on standard industry figures. (※) Reference plan view for clarification on caster/unit height. If dimensions and capacity are critical, please contact Everest Refrigeration. Blizzard R290 replacement is at the sole discretion of Everest Refrigeration. Specifications subject to change without notice.

VER. 1/4/2024