

Master Series Heavy Duty Upright Broiler

Item:
Quantity:
Project:
Approval:
Date:

Λ Λ		1 1	
1\ /1	lod		ıс٠
١V	\cup		ıJ.

☐ M60XR

☐ M60XS

Ceramic Broiler with Upper Finishing oven



Standard Features:

- Stainless steel front and sides
- 6" (152mm) chrome steel adjustable legs
- 7-1/2" (191mm) stainless steel front rail
- Porcelain interior finishing oven
- Two large cast iron multi-jet burners, 80,000 BTU (23.44 kW) total, (natural gas)
- Removable broiler grid
- 5 position adjustable rack
- · On/Off control for broiler
- Piezo spark ignition for oven
- Fully porcelainized oven interior
- 40,000 BTU (11.72 kW natural gas)/35,000 BTU (10.25kW propane) cast iron oven burner

Optional Features:

- Stainless steel main back
- Convection oven base, add C to Model No., e.g. M60XRC
- Additional oven rack
- Rear gas connection, 1-1/4"
 NPT (battery installation), 3/4"
 NPT (stand-alone installation)
- End caps and cover (NC- Specify)
- Swivel casters (4) w/front brakes
- Polyurethane non-marking swivel casters (4) w/front brakes
- 6" (152mm) stainless steel adjustable legs
- Toe base or curb mount (not for use with "RC" oven)
- Storage cabinet with doors
- 230 volt, 50 cycle components, RC motor (export)
- Celsius dial for oven thermostat (NC)

Specifications:

Heavy-duty gas ceramic broiler with oven and upper finishing oven, Model #M60XR. Two 40,000 BTU (11.72 kW) large cast iron multi-jet burners. Adjustable broiler rack with removable grid. Porcelain enamel oven interior with 40,000 BTU (11.72 kW) cast iron oven burner. Stainless steel front and sides. 120,000 BTU (35.16 kW) total. Natural or propane gas. Also available with storage base w/ doors, M60XS.







NOTE: Broilers suppled with casters must be installed with an approved restraining device.



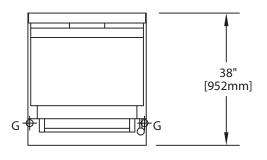


Product	Width: Depth:		Height: In(mm)	Oven/Stora	ge Base Inter	Shipping Wt:	
Product	In(mm)	In(mm)	(w/ NSF Legs)	Width	Depth	Height	(Lb/Kg) – Cu F
M60XR	34(864)	38(965)	72-1/8(1831)	26-1/4(667)	29(737)	13-1/2(343)	750/341 – 70
M60XS	34(864)	38(965)	72-1/8(1831)	26(665)	30-1/2(773)	20-1/2(519)	650/295 – 70

INPUT-BTU/hr (Natural Gas)	M60XR	kW Equivalent	M60XS	kW Equivalent
Top Section Oven	80,000 40,000	23.44 11.72	80,000 N/A	23.44
TOTAL	120,000	35.16	80,000	23.44

RC=Range w/Convection Oven R=Range w/Oven S=Range w/Storeage Base

INSTALLATION NOTES					
Combustible Wall Clearances ¹	Entry Clearances	Operating Pressure			
Sides: 6" (152mm) Back: 6" (152mm)	Crated: 39-1/4" (997mm) Uncrated: 34-1/4" (870mm)	Natural: 6" WC (15mbar) Propane: 11" WC (28mbar)			



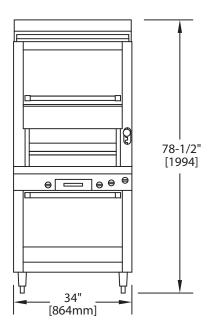
¹NOTE: Installation clearance reductions are applicable only where local codes permit.

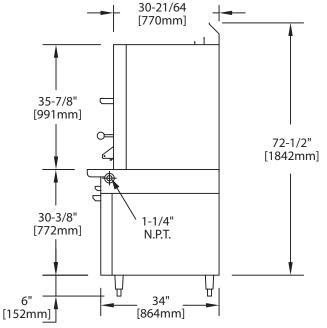
Data applies only to North America

Gas input ratings shown here are for installations up to 2,000 Ft. (610m) above sea level. Specify altitudes over 2,000 Ft.

Electrical characteristics each RC oven: 1/3 HP motor, 120 VAC, single phase, 3.4 amps, 6 ft. (1.8m) power supply cord provided. 230 VAC export is direct connect, single phase, 50 Hz.

Please specify gas type when ordering.





Form# M60X (08/03/11)

