

Item # \_\_\_\_\_ Qty # \_\_\_\_\_ Model # \_\_\_\_ Project # \_



# **GRIDDLE** DCGMA48





GRIDDLE Model	DIMENSION				
	Width	Depth	Height		
DCGMA48	48 in	33 1/2 in	15 1/4 in		







### **PRODUCT DESCRIPTION**

- + Stainless steel exterior and interior.
- 30,000 BTU Burners per 12" section with standby pilots.
- Independent manual controls every 12".
- Heavy duty 1" thick polished steel griddle plate.
- Each griddle is shipped with Standard Natural Gas, LP conversion kit.
- Adjustable, stainless steel legs standard.
- Full length seamless drip pan, easy to remove and clean.



# HIGH QUALITY STAINLESS STEEL & **ROBUST DESIGN**



Los Angeles | San Francisco | Dallas Houston | Florida | Chicago | New Jersey



1-800-931-8628

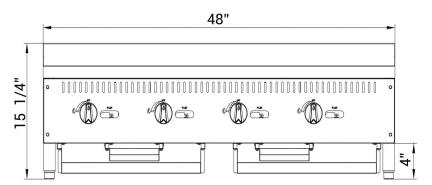
(a) info@dukersusa.com

www.DukersUSA.com

# **DETAILS &**SPECIFICATIONS

## **GRIDDLE DCGMA48**

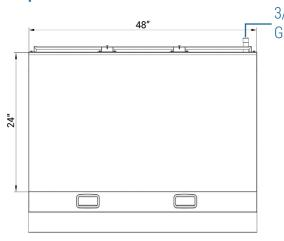
#### **Front View**



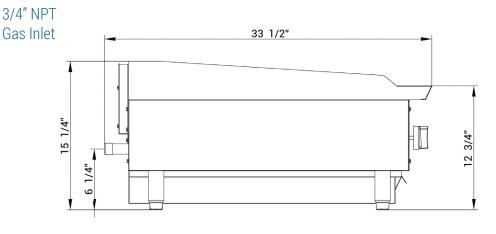
#### DCGMA48

**GAS SOURCE** NG/Propane **WORK AREA** 47.83x24.02in **BURNER** 4 count 30000 BTU/H SINGLE BURNER **COMBINED** 120000 BTU/H **GAS PRESSURE** NG: 4 "WC Propane: 10 "WC **NOZZEL** NG: 37# Propane: 51# **CONTAINER FITMENT** 

#### **Top View**



#### Side View









Model	Packaging Dimensions (inches)			Net Weight	Ship Weight
	W	D	Н	(lbs)	(lbs)
DCGMA48	50 1/4"	36 1/4"	20 1/2"	515.88	555.57

