

Project Name:

Project Location:

Model #:__ ___ Quantity: ____

Available Warehouse:_

EBB Series Model: EBB23





Refrigeration System

Back mounted, self-contained and fully detachable Blizzard R290 condensing unit uses environmentally friendly, EPA-compliant R290 refrigerant with zero (0) Ozone Depletion Potential (ODP) and three (3) Global Warming Potential (GWP). Blizzard R290 is easily replaceable and requires no on-site brazing.

- Electronically commutated (ECM) fan motors achieve rapid cooling with less energy consumption.
- Full-length air duct system ensures optimal circulation of cold air.
- · Time-initiated and temperature-terminated auto defrost cycle for seamless operation.
- · Large capacity, corrosion-resistant condenser and evaporator coils.

Self-maintaining, energy-efficient condensate drain pan requires no external drains or electric heaters.
 High performance, auto-reverse condenser fan motor supports compressor ventilation and condenser coil cleaning. Refer to owner's manual for full maintenance instructions.
 Pre-wired and ready to plug, 115V/60Hz/1Ph, NEMA 5-15P.

Cabinet Construction

Heavy duty stainless steel countertop with textured laminate, black vinyl exterior.
Open spaced interior with no walls between compartments.
Galvanized steel interior walls and high quality stainless steel floor.

- 1 3/4" thick high density polyurethane insulation.
- · Four pre-installed 5" swivel casters with locks on front set.

Lighting

· Shielded LED bar lighting with on/off switch provides bright, high color illumination at lower heat output.

Doors

- · Textured laminate, black vinyl exterior with galvanized steel interior.
- · 1 3/4" thick high density polyurethane insulation.
- Snap-in magnetic door gasket make cleaning and replacement an easy process.
- · High strength, recessed door handles.
- · Pre-installed door locks keep your items safe from theft.

Shelving

- Two epoxy coated, steel wire shelves per section. Height adjustable stainless steel clips.

Temperature Control

- Multi-function digital controller with easy to read LED display.
 Factory preset temperature, 35°F. Temperature setting range from 33°F to 54°F.
- · Audible overheat protection alarm for compressor and condenser coil.

Options

- · Additional shelving.
- 3" or 5" swivel casters with locks.
 3.5" 6" height-adjustable and interchangeable legs.



Please visit our website for updated Energy Efficiency information

Ref/ Frz/Dual	Doors	Capacity		Shelves Refrigerant	HP Pov	Power	Power Amps	Crated	Exterior Dimensions				
	50010	Cu. Ft.	12 oz. Cans	12 oz. Bottle		nonigorant		V-Hz-Ph	mpo	Weight	L	D	H*
REF	1	8	220	125	2	R-290	1/5	115-60-1	2.5	167 lbs (76kg)	23.5" (597mm)	32" (813mm)	39.375" (1000mm)

(†)Based on evaporating temperature of 23°F (-5°C) & condensing temperature of 131°F (55°C). (►) Product capacity is calculated based on standard industry figures. (↔) Reference plan view for clarification on caster/unit height. If dimensions and capacity are critical, please contact Everest Refrigeration. Blizzard R290 replacement is at the sole discretion of Everest Refrigeration. Specifications subject to change without notice.



EBB Series Model: EBB23

DIMENSIONAL DATA

	L	23.5" (597mm)		
External Dimensions	D	32" (813mm)		
	H*	39.375" (1000mm)		
Crated Weight		167 lbs. (76kg)		
Doors/Drawers/Lids		1		
Max Weight Support (LBS)	-		
STORAGE DATA				
Net Capacity Cu. Ft. 🏲		8		
Shelves		2		
Barrels		-		
20 oz. Bottles		-		
12 oz. Bottles		125		
12 oz. Cans		220		
8" Mugs		-		
# of Pans (Top)		-		
# of Pans (Drawer)		-		
Dividers		-		
Trays		-		

ELECTRICAL DATA

Voltage	115-60-1
Full Load Amperage	2.5A
Feed Wires with Ground	3
Cord Length	9ft
NEMA Plug Type	🕕 NEMA 5-15P

REFRIGERATION DATA

Compressor Mounting	Back
Refrigerant	R-290
Compressor HP	1/5
BTU/HR [†]	1655

KEY

D	Door	R	Refrigerator	
L	Lid	REF	Refrigerator	
H	Half Door	F	Freezer	
FD	Full Door	FRZ	Freezer	
SD	Solid Door	DUAL	REF/FRZ Combo	
GD	Glass Door	DR	Drawer	

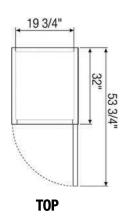
	Elevation	Right	Plan	3D	Back
KCL					

23 1/2"	ſ
22 3/4"	39 3/8
└ ────────────────────────────────────	=

PLAN VIEW



SIDE



FRONT

ACCESSORIES & OPTIONS

Part Number	Description
Additional Shelving	Contact Everest Refrigeration for more information.
AJL03-00	Interchangeable Leg for Caster (Optional)
CASA3-01	3" Overall Height Caster Assembly - (2) Front (2) Rear

(†)Based on evaporating temperature of 23°F (-5°C) & condensing temperature of 131°F (55°C). (►) Product capacity is calculated based on standard industry figures. (↔) Reference plan view for clarification on caster/unit height. If dimensions and capacity are critical, please contact Everest Refrigeration. Blizzard R290 replacement is at the sole discretion of Everest Refrigeration. Specifications subject to change without notice.



EBB Series Model: EBB23

DIMENSIONAL DATA

	L	23.5" (597mm)		
External Dimensions	D	32" (813mm)		
	H*	39.375" (1000mm)		
Crated Weight		167 lbs. (76kg)		
Doors/Drawers/Lids		1		
Max Weight Support (LBS)	-		
STORAGE DATA				
Net Capacity Cu. Ft. 🏲		8		
Shelves		2		
Barrels		-		
20 oz. Bottles		-		
12 oz. Bottles		125		
12 oz. Cans		220		
8" Mugs		-		
# of Pans (Top)		-		
# of Pans (Drawer)		-		
Dividers		-		
Trays		-		

ELECTRICAL DATA

Voltage	115-60-1
Full Load Amperage	2.5A
Feed Wires with Ground	3
Cord Length	9ft
NEMA Plug Type	🕕 NEMA 5-15P

REFRIGERATION DATA

Compressor Mounting	Back
Refrigerant	R-290
Compressor HP	1/5
BTU/HR [†]	1655

KEY

D	Door	R	Refrigerator	
L	Lid	REF	Refrigerator	
H	Half Door	F	Freezer	
FD	Full Door	FRZ	Freezer	
SD	Solid Door	DUAL	REF/FRZ Combo	
GD	Glass Door	DR	Drawer	


	Elevation	Right	Plan	3D	Back
KCL					

23 1/2"	ſ
22 3/4"	39 3/8
└ ────────────────────────────────────	=

PLAN VIEW



SIDE



FRONT

ACCESSORIES & OPTIONS

Part Number	Description
Additional Shelving	Contact Everest Refrigeration for more information.
AJL03-00	Interchangeable Leg for Caster (Optional)
CASA3-01	3" Overall Height Caster Assembly - (2) Front (2) Rear

(†)Based on evaporating temperature of 23°F (-5°C) & condensing temperature of 131°F (55°C). (►) Product capacity is calculated based on standard industry figures. (↔) Reference plan view for clarification on caster/unit height. If dimensions and capacity are critical, please contact Everest Refrigeration. Blizzard R290 replacement is at the sole discretion of Everest Refrigeration. Specifications subject to change without notice.



EBB Series Model: EBB23

DIMENSIONAL DATA

	L	23.5" (597mm)
External Dimensions	D	32" (813mm)
	H*	39.375" (1000mm)
Crated Weight		167 lbs. (76kg)
Doors/Drawers/Lids		1
Max Weight Support (LBS)	-
STORAGE DATA		
Net Capacity Cu. Ft. 🏲		8
Shelves		2
Barrels		-
20 oz. Bottles		-
12 oz. Bottles		125
12 oz. Cans		220
8" Mugs		-
# of Pans (Top)		-
# of Pans (Drawer)		-
Dividers		-
Trays		-

ELECTRICAL DATA

Voltage	115-60-1
Full Load Amperage	2.5A
Feed Wires with Ground	3
Cord Length	9ft
NEMA Plug Type	🕕 NEMA 5-15P

REFRIGERATION DATA

Compressor Mounting	Back
Refrigerant	R-290
Compressor HP	1/5
BTU/HR [†]	1655

KEY

D	Door	R	Refrigerator	
L	Lid	REF	Refrigerator	
H	Half Door	F	Freezer	
FD	Full Door	FRZ	Freezer	
SD	Solid Door	DUAL	REF/FRZ Combo	
GD	Glass Door	DR	Drawer	


	Elevation	Right	Plan	3D	Back
KCL					

23 1/2"	ſ
22 3/4"	39 3/8
└ ────────────────────────────────────	=

PLAN VIEW



SIDE



FRONT

ACCESSORIES & OPTIONS

Part Number	Description
Additional Shelving	Contact Everest Refrigeration for more information.
AJL03-00	Interchangeable Leg for Caster (Optional)
CASA3-01	3" Overall Height Caster Assembly - (2) Front (2) Rear

(†)Based on evaporating temperature of 23°F (-5°C) & condensing temperature of 131°F (55°C). (►) Product capacity is calculated based on standard industry figures. (↔) Reference plan view for clarification on caster/unit height. If dimensions and capacity are critical, please contact Everest Refrigeration. Blizzard R290 replacement is at the sole discretion of Everest Refrigeration. Specifications subject to change without notice.



EBB Series Model: EBB23

DIMENSIONAL DATA

	L	23.5" (597mm)
External Dimensions	D	32" (813mm)
	H*	39.375" (1000mm)
Crated Weight		167 lbs. (76kg)
Doors/Drawers/Lids		1
Max Weight Support (LBS)	-
STORAGE DATA		
Net Capacity Cu. Ft. 🏲		8
Shelves		2
Barrels		-
20 oz. Bottles		-
12 oz. Bottles		125
12 oz. Cans		220
8" Mugs		-
# of Pans (Top)		-
# of Pans (Drawer)		-
Dividers		-
Trays		-

ELECTRICAL DATA

Voltage	115-60-1
Full Load Amperage	2.5A
Feed Wires with Ground	3
Cord Length	9ft
NEMA Plug Type	🕕 NEMA 5-15P

REFRIGERATION DATA

Compressor Mounting	Back
Refrigerant	R-290
Compressor HP	1/5
BTU/HR [†]	1655

KEY

D	Door	R	Refrigerator	
L	Lid	REF	Refrigerator	
H	Half Door	F	Freezer	
FD	Full Door	FRZ	Freezer	
SD	Solid Door	DUAL	REF/FRZ Combo	
GD	Glass Door	DR	Drawer	


	Elevation	Right	Plan	3D	Back
KCL					

23 1/2"	ſ
22 3/4"	39 3/8
└ ────────────────────────────────────	=

PLAN VIEW



SIDE



FRONT

ACCESSORIES & OPTIONS

Part Number	Description	
Additional Shelving	Contact Everest Refrigeration for more information.	
AJL03-00	Interchangeable Leg for Caster (Optional)	
CASA3-01	3" Overall Height Caster Assembly - (2) Front (2) Rear	

(†)Based on evaporating temperature of 23°F (-5°C) & condensing temperature of 131°F (55°C). (►) Product capacity is calculated based on standard industry figures. (↔) Reference plan view for clarification on caster/unit height. If dimensions and capacity are critical, please contact Everest Refrigeration. Blizzard R290 replacement is at the sole discretion of Everest Refrigeration. Specifications subject to change without notice.