

Project Name:	
Project Location:	
Model #:	Quantity:
Available Warehouse:	

Model: EBB48-24 **EBB Series**



Refrigeration System

- Side mounted, self-contained and fully detachable Blizzard R290 condensing unit uses environmentally friendly, EPA-compliant R290 refrigerant with zero (0) Ozone Depletion Potential (ODP) and three (3) Global Warming Potential (GWP). Blizzard R290 is easily replaceable and requires no on-site brazing.
- Electronically commutated (ECM) fan motors achieve rapid cooling with less energy consumption.
- Full-length air duct system ensures optimal circulation of cold air.
- · Time-initiated and temperature-terminated auto defrost cycle for seamless operation.
- · Large capacity, corrosion-resistant condenser and evaporator coils.
- Large capacity, corrosion-resistant condenser and evaporator cons.
 Self-maintaining, energy-efficient condensate drain pan requires no external drains or electric heaters.
 High performance, auto-reverse condenser fan motor supports compressor ventilation and condenser coil cleaning. Refer to owner's manual for full maintenance instructions.
 Pre-wired and ready to plug, 115V/60Hz/1Ph, NEMA 5-15P.

Cabinet Construction

- Heavy duty stainless steel countertop with textured laminate, black vinyl exterior.
 Open spaced interior with no walls between compartments.
 Galvanized steel interior walls and high quality stainless steel floor.

- 1 3/4" thick high density polyurethane insulation.
- Built-in caster thread receptacles for all models.

Lighting

· Shielded LED bar lighting with on/off switch provides bright, high color illumination at lower heat output.

- · Textured laminate, black vinyl exterior with galvanized steel interior.
- 1 3/4" thick high density polyurethane insulation.
- Snap-in magnetic door gasket make cleaning and replacement an easy process.
- · High strength, recessed door handles.
- Pre-installed door locks keep your items safe from theft.

Shelving

- · Two epoxy coated, steel wire shelves per section.
- · Height adjustable stainless steel clips.

Temperature Control

- · Multi-function digital controller with easy to read LED display.
- · Factory preset temperature, 35°F.
- · Temperature setting range from 33°F to 54°F.
- Audible overheat protection alarm for compressor and condenser coil.

Options

- · Additional shelving.
- · 3" or 5" swivel casters with locks. · 3.5" 6" height-adjustable and interchangeable legs.





EUEREST



















Please visit our website for updated Energy Efficiency information

Ref/	Doors		Capacity		Shelves Refrigerant	nelves Refrigerant HP	HP Power V-Hz-Ph	Amps	Crated	Exterior Dimensions			
Frz/Dual	20010	Cu. Ft.	12 oz. Cans	12 oz. Bottle				V-Hz-Ph	Ampo	Weight	L	D	H*
REF	2	13	420	294	4	R-290	1/4+	115-60-1	3.5	334 lbs (151kg)	49" (1245mm)	24.5" (622mm)	37.25" (946mm)



EBB Series Model: EBB48-24

DIMENSIONAL DATA

DIIVIENSIONAL DATA				
External Dimensions	L	49" (1245mm)		
	D	24.5" (622mm)		
	H*	37.25" (946mm)		
Crated Weight		334 lbs. (151kg)		
Doors/Drawers/Lids		2		
Max Weight Support (LBS)		-		

STORAGE DATA		
Net Capacity Cu. Ft. ►	13	
Shelves	4	
Barrels	-	
20 oz. Bottles	-	
12 oz. Bottles	294	
12 oz. Cans	420	
8" Mugs	-	
# of Pans (Top)	-	
# of Pans (Drawer)	-	
Dividers	-	

ELECTRICAL DATA

Trays

Voltage	115-60-1
Full Load Amperage	3.5A
Feed Wires with Ground	3
Cord Length	9ft
NEMA Plug Type	○ NEMA 5-15P

REFRIGERATION DATA

Compressor Mounting	Side
Refrigerant	R-290
Compressor HP	1/4+
BTU/HR [†]	1926

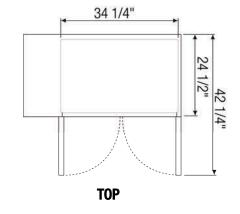
KEY

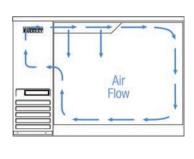
	Elevation	Right	Plan	3D	Back
KCL					

49" RONI 18 1/2" 18 1/2" 18 1/2" 37 1/4 20 3/4" 20 3/4" 37 1/4 37 1/4

PLAN VIEW

FRONT SIDE





AIRFLOW

ACCESSORIES & OPTIONS

Part Number	Description
Additional Shelving	Contact Everest Refrigeration for more information.
AJL03-00	Interchangeable Leg for Caster (Optional)
CASA3-01	3" Overall Height Caster Assembly - (2) Front (2) Rear
CASA5-01	5" Overall Height Caster Assembly - (2) Front (2) Rear



EBB Series Model: EBB48-24

DIMENSIONAL DATA

DIIVIENSIONAL DATA				
External Dimensions	L	49" (1245mm)		
	D	24.5" (622mm)		
	H*	37.25" (946mm)		
Crated Weight		334 lbs. (151kg)		
Doors/Drawers/Lids		2		
Max Weight Support (LBS)		-		

STORAGE DATA		
Net Capacity Cu. Ft. ►	13	
Shelves	4	
Barrels	-	
20 oz. Bottles	-	
12 oz. Bottles	294	
12 oz. Cans	420	
8" Mugs	-	
# of Pans (Top)	-	
# of Pans (Drawer)	-	
Dividers	-	

ELECTRICAL DATA

Trays

Voltage	115-60-1
Full Load Amperage	3.5A
Feed Wires with Ground	3
Cord Length	9ft
NEMA Plug Type	○ NEMA 5-15P

REFRIGERATION DATA

Compressor Mounting	Side
Refrigerant	R-290
Compressor HP	1/4+
BTU/HR [†]	1926


KEY


	Elevation	Right	Plan	3D	Back
KCL					

49" RONI 18 1/2" 18 1/2" 18 1/2" 37 1/4 20 3/4" 20 3/4" 37 1/4 37 1/4

PLAN VIEW

FRONT SIDE





AIRFLOW

ACCESSORIES & OPTIONS

Part Number	Description	
Additional Shelving	Contact Everest Refrigeration for more information.	
AJL03-00	Interchangeable Leg for Caster (Optional)	
CASA3-01	3" Overall Height Caster Assembly - (2) Front (2) Rear	
CASA5-01	5" Overall Height Caster Assembly - (2) Front (2) Rear	



EBB Series Model: EBB48-24

DIMENSIONAL DATA

DIIVIENSIONAL DATA		
	L	49" (1245mm)
External Dimensions	D	24.5" (622mm)
	H*	37.25" (946mm)
Crated Weight		334 lbs. (151kg)
Doors/Drawers/Lids		2
Max Weight Support (LBS)		-

STORAGE DATA		
Net Capacity Cu. Ft. ►	13	
Shelves	4	
Barrels	-	
20 oz. Bottles	-	
12 oz. Bottles	294	
12 oz. Cans	420	
8" Mugs	-	
# of Pans (Top)	-	
# of Pans (Drawer)	-	
Dividers	-	

ELECTRICAL DATA

Trays

Voltage	115-60-1
Full Load Amperage	3.5A
Feed Wires with Ground	3
Cord Length	9ft
NEMA Plug Type	○ NEMA 5-15P

REFRIGERATION DATA

Compressor Mounting	Side
Refrigerant	R-290
Compressor HP	1/4+
BTU/HR [†]	1926


KEY


	Elevation	Right	Plan	3D	Back
KCL					

49" RONI 18 1/2" 18 1/2" 18 1/2" 37 1/4 20 3/4" 20 3/4" 37 1/4 37 1/4

PLAN VIEW

FRONT SIDE





AIRFLOW

ACCESSORIES & OPTIONS

Part Number	Description	
Additional Shelving	Contact Everest Refrigeration for more information.	
AJL03-00	Interchangeable Leg for Caster (Optional)	
CASA3-01	3" Overall Height Caster Assembly - (2) Front (2) Rear	
CASA5-01	5" Overall Height Caster Assembly - (2) Front (2) Rear	



EBB Series Model: EBB48-24

DIMENSIONAL DATA

DIIVIENSIONAL DATA		
	L	49" (1245mm)
External Dimensions	D	24.5" (622mm)
	H*	37.25" (946mm)
Crated Weight		334 lbs. (151kg)
Doors/Drawers/Lids		2
Max Weight Support (LBS)		-

STORAGE DATA		
Net Capacity Cu. Ft. ►	13	
Shelves	4	
Barrels	-	
20 oz. Bottles	-	
12 oz. Bottles	294	
12 oz. Cans	420	
8" Mugs	-	
# of Pans (Top)	-	
# of Pans (Drawer)	-	
Dividers	-	

ELECTRICAL DATA

Trays

Voltage	115-60-1	
Full Load Amperage	3.5A	
Feed Wires with Ground	3	
Cord Length	9ft	
NEMA Plug Type	○ NEMA 5-15P	

REFRIGERATION DATA

Compressor Mounting	Side
Refrigerant	R-290
Compressor HP	1/4+
BTU/HR [†]	1926


KEY


	Elevation	Right	Plan	3D	Back
KCL					

49" RONI 18 1/2" 18 1/2" 18 1/2" 37 1/4 20 3/4" 20 3/4" 37 1/4 37 1/4

PLAN VIEW

FRONT SIDE





AIRFLOW

ACCESSORIES & OPTIONS

Part Number	Description	
Additional Shelving	Contact Everest Refrigeration for more information.	
AJL03-00	Interchangeable Leg for Caster (Optional)	
CASA3-01	3" Overall Height Caster Assembly - (2) Front (2) Rear	
CASA5-01	5" Overall Height Caster Assembly - (2) Front (2) Rear	



EBB Series Model: EBB48-24

DIMENSIONAL DATA

DINIENSIONAL DATA				
External Dimensions	L	49" (1245mm)		
	D	24.5" (622mm)		
	H*	37.25" (946mm)		
Crated Weight		334 lbs. (151kg)		
Doors/Drawers/Lids		2		
Max Weight Support (LBS)		-		

STORAGE DATA		
Net Capacity Cu. Ft. ►	13	
Shelves	4	
Barrels	-	
20 oz. Bottles	-	
12 oz. Bottles	294	
12 oz. Cans	420	
8" Mugs	-	
# of Pans (Top)	-	
# of Pans (Drawer)	-	
Dividers	-	

ELECTRICAL DATA

Trays

Voltage	115-60-1	
Full Load Amperage	3.5A	
Feed Wires with Ground	3	
Cord Length	9ft	
NEMA Plug Type	○ NEMA 5-15P	

REFRIGERATION DATA

Compressor Mounting	Side
Refrigerant	R-290
Compressor HP	1/4+
BTU/HR [†]	1926


KEY


	Elevation	Right	Plan	3D	Back
KCL					

49" RONI 18 1/2" 18 1/2" 18 1/2" 37 1/4 20 3/4" 20 3/4" 37 1/4 37 1/4

PLAN VIEW

FRONT SIDE





AIRFLOW

ACCESSORIES & OPTIONS

Part Number	Description
Additional Shelving	Contact Everest Refrigeration for more information.
AJL03-00	Interchangeable Leg for Caster (Optional)
CASA3-01	3" Overall Height Caster Assembly - (2) Front (2) Rear
CASA5-01	5" Overall Height Caster Assembly - (2) Front (2) Rear