

24" DEEP SLIDING GLASS DOOR **BACK BAR COOLER (STAINLESS STEEL)**

Project Name:	
Project Location:	
Model #:	Quantity:
Available Warehouse:	

Model: EBB48G-SD-SS EBB Series



Refrigeration System

- Side mounted, self-contained and fully detachable Blizzard R290 condensing unit uses environmentally friendly, EPA-compliant R290 refrigerant with zero (0) Ozone Depletion Potential (ODP) and three (3) Global Warming Potential (GWP). Blizzard R290 is easily replaceable and requires no on-site brazing.
- Electronically commutated (ECM) fan motors achieve rapid cooling with less energy consumption.
- Full-length air duct system ensures optimal circulation of cold air.
- · Time-initiated and temperature-terminated auto defrost cycle for seamless operation.
- · Large capacity, corrosion-resistant condenser and evaporator coils.
- Large capacity, corrosion-resistant condenser and evaporator cons.
 Self-maintaining, energy-efficient condensate drain pan requires no external drains or electric heaters.
 High performance, auto-reverse condenser fan motor supports compressor ventilation and condenser coil cleaning. Refer to owner's manual for full maintenance instructions.
 Pre-wired and ready to plug, 115V/60Hz/1Ph, NEMA 5-15P.

Cabinet Construction

- · Heavy duty stainless steel exterior and interior.
- Open spaced interior with no walls between compartments.

 1 3/4" thick high density polyurethane insulation.
- · Built-in caster thread receptacles for all models.

Lighting

· Shielded LED bar lighting with on/off switch provides bright, high color illumination at lower heat output.

- · Low emissivity double glass panes reflect UV rays for efficient cooling.
- Gray PVC door frames.
- Self-closes by weight.
- · Removable doors and stainless steel door tracks make cleaning an easy process.

- · Two epoxy coated, steel wire shelves per section. · Height adjustable stainless steel clips.

Temperature Control

- Multi-function digital controller with easy to read LED display.
 Factory preset temperature, 35°F.
- · Temperature setting range from 33°F to 54°F.
- Audible overheat protection alarm for compressor and condenser coil.

Options

- · Additional shelving.
- · 3" or 5" swivel casters with locks. · 3.5" 6" height-adjustable and interchangeable legs.





















Ref/	Doors		Capacity		Shelves Refrigerant	nelves Refrigerant HP	Refrigerant HP	Shelves Refrigerant	helves Refrigerant	ves Refrigerant HP	HP Power	Amps	Crated	Exterior Dimensions	
Frz/Dual	20010	Cu. Ft.	12 oz. Cans	12 oz. Bottle		nomgorani		V-Hz-Ph	7	Weight	L	D	H*		
REF	2	13	420	294	4	R-290	1/4+	115-60-1	3.5	278 lbs (126kg)	49" (1245mm)	24.5" (622mm)	37.25" (946mm)		



24" DEEP SLIDING GLASS DOOR BACK BAR COOLER (STAINLESS STEEL)

EBB Series Model: EBB48G-SD-SS

DIMENSIONAL DATA		
	L	49" (1245mm)
	D	24.5" (622mm)
	H*	37.25" (946mm)
Crated Weight		278 lbs. (126kg)
Doors/Drawers/Lids		2
Max Weight Support (LBS)		-

STORAGE DATA

Net Capacity Cu. Ft. ► 13 Shelves 4 Barrels - 20 oz. Bottles - 12 oz. Bottles 294 12 oz. Cans 420 8" Mugs - # of Pans (Top) - # of Pans (Drawer) - Dividers - Trays -		
Barrels - 20 oz. Bottles - 12 oz. Bottles 294 12 oz. Cans 420 8" Mugs - # of Pans (Top) - # of Pans (Drawer) Dividers	Net Capacity Cu. Ft. ►	13
20 oz. Bottles - 12 oz. Bottles 294 12 oz. Cans 420 8" Mugs - # of Pans (Top) - # of Pans (Drawer) Dividers	Shelves	4
12 oz. Bottles 294 12 oz. Cans 420 8" Mugs - # of Pans (Top) - # of Pans (Drawer) - Dividers -	Barrels	-
12 oz. Cans 420 8" Mugs - # of Pans (Top) - # of Pans (Drawer) - Dividers -	20 oz. Bottles	-
8" Mugs - # of Pans (Top) - # of Pans (Drawer) - Dividers -	12 oz. Bottles	294
# of Pans (Top) - # of Pans (Drawer) - Dividers -	12 oz. Cans	420
# of Pans (Drawer) - Dividers -	8" Mugs	-
Dividers -	# of Pans (Top)	-
	# of Pans (Drawer)	-
Trays -	Dividers	-
	Trays	-

ELECTRICAL DATA

Voltage	115-60-1
Full Load Amperage	3.5A
Feed Wires with Ground	3
Cord Length	9ft
NEMA Plug Type	i NEMA 5-15P

REFRIGERATION DATA

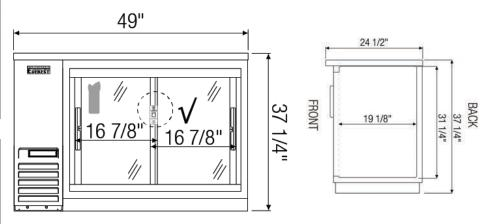
Compressor Mounting	Side
Refrigerant	R-290
Compressor HP	1/4+
BTU/HR [†]	1557

KEY

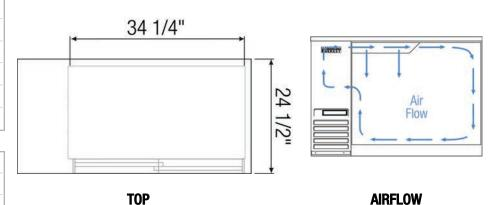
D Door R REFrigerator L Lid REF Refrigerator H Half Door F Freezer FD Full Door FRZ Freezer SD Solid Door DUAL REF/FRZ Combo GD Glass Door DR Drawer	
--	--

	Elevation	Right	Plan	3D	Back
KCL					

PLAN VIEW



FRONT SIDE



ACCESSORIES & OPTIONS

Part Number	Description
Additional Shelving	Contact Everest Refrigeration for more information.
AJL03-00	Interchangeable Leg for Caster (Optional)
CASA3-01	3" Overall Height Caster Assembly - (2) Front (2) Rear
CASA5-01	5" Overall Height Caster Assembly - (2) Front (2) Rear

VER. 4/18/2023 201 W. Artesia Blvd., Compton, CA 90220 T. (310) 323-6586 F. (310) 323-7524



24" DEEP SLIDING GLASS DOOR BACK BAR COOLER (STAINLESS STEEL)

EBB Series Model: EBB48G-SD-SS

DIMENSIONAL DATA		
	L	49" (1245mm)
	D	24.5" (622mm)
	H*	37.25" (946mm)
Crated Weight		278 lbs. (126kg)
Doors/Drawers/Lids		2
Max Weight Support (LBS)		-

STORAGE DATA

Net Capacity Cu. Ft. ► 13 Shelves 4 Barrels - 20 oz. Bottles - 12 oz. Bottles 294 12 oz. Cans 420 8" Mugs - # of Pans (Top) - # of Pans (Drawer) - Dividers - Trays -		
Barrels - 20 oz. Bottles - 12 oz. Bottles 294 12 oz. Cans 420 8" Mugs - # of Pans (Top) - # of Pans (Drawer) Dividers	Net Capacity Cu. Ft. ►	13
20 oz. Bottles - 12 oz. Bottles 294 12 oz. Cans 420 8" Mugs - # of Pans (Top) - # of Pans (Drawer) Dividers	Shelves	4
12 oz. Bottles 294 12 oz. Cans 420 8" Mugs - # of Pans (Top) - # of Pans (Drawer) - Dividers -	Barrels	-
12 oz. Cans 420 8" Mugs - # of Pans (Top) - # of Pans (Drawer) - Dividers -	20 oz. Bottles	-
8" Mugs - # of Pans (Top) - # of Pans (Drawer) - Dividers -	12 oz. Bottles	294
# of Pans (Top) - # of Pans (Drawer) - Dividers -	12 oz. Cans	420
# of Pans (Drawer) - Dividers -	8" Mugs	-
Dividers -	# of Pans (Top)	-
	# of Pans (Drawer)	-
Trays -	Dividers	-
	Trays	-

ELECTRICAL DATA

Voltage	115-60-1
Full Load Amperage	3.5A
Feed Wires with Ground	3
Cord Length	9ft
NEMA Plug Type	i NEMA 5-15P

REFRIGERATION DATA


Compressor Mounting	Side
Refrigerant	R-290
Compressor HP	1/4+
BTU/HR [†]	1557

KEY


D Door R Refrigerator L Lid REF Refrigerator H Half Door F Freezer FD Full Door FRZ Freezer SD Solid Door DUAL REF/FRZ Combo GD Glass Door DR Drawer	
--	--

	Elevation	Right	Plan	3D	Back
KCL					

PLAN VIEW



FRONT SIDE



ACCESSORIES & OPTIONS

Part Number	Description
Additional Shelving	Contact Everest Refrigeration for more information.
AJL03-00	Interchangeable Leg for Caster (Optional)
CASA3-01	3" Overall Height Caster Assembly - (2) Front (2) Rear
CASA5-01	5" Overall Height Caster Assembly - (2) Front (2) Rear

VER. 4/18/2023 201 W. Artesia Blvd., Compton, CA 90220 T. (310) 323-6586 F. (310) 323-7524



24" DEEP SLIDING GLASS DOOR BACK BAR COOLER (STAINLESS STEEL)

EBB Series Model: EBB48G-SD-SS

DIMENSIONAL DATA		
External Dimensions	L	49" (1245mm)
	D	24.5" (622mm)
	H*	37.25" (946mm)
Crated Weight		278 lbs. (126kg)
Doors/Drawers/Lids		2
Max Weight Support (LBS)	-

STORAGE DATA

13
4
-
-
294
420
-
-
-
-
-

ELECTRICAL DATA

Voltage	115-60-1
Full Load Amperage	3.5A
Feed Wires with Ground	3
Cord Length	9ft
NEMA Plug Type	i NEMA 5-15P

REFRIGERATION DATA


Compressor Mounting	Side
Refrigerant	R-290
Compressor HP	1/4+
BTU/HR [†]	1557

KEY


D Door R Refrigerator L Lid REF Refrigerator H Half Door F Freezer FD Full Door FRZ Freezer SD Solid Door DUAL REF/FRZ Combo GD Glass Door DR Drawer	
--	--

	Elevation	Right	Plan	3D	Back
KCL					

PLAN VIEW



FRONT SIDE



ACCESSORIES & OPTIONS

Part Number	Description
Additional Shelving	Contact Everest Refrigeration for more information.
AJL03-00	Interchangeable Leg for Caster (Optional)
CASA3-01	3" Overall Height Caster Assembly - (2) Front (2) Rear
CASA5-01	5" Overall Height Caster Assembly - (2) Front (2) Rear

VER. 4/18/2023 201 W. Artesia Blvd., Compton, CA 90220 T. (310) 323-6586 F. (310) 323-7524