

NITRO COLD BREW COFFEE DISPENSER

Project Name:_

Project Location:

Model #:_ __ Quantity: ____

Available Warehouse:_

ECF Series Model: ECF1





Refrigeration System

Back mounted, self-contained and fully detachable Blizzard R290 condensing unit uses environmentally friendly, EPA-compliant R290 refrigerant with zero (0) Ozone Depletion Potential (ODP) and three (3) Global Warming Potential (GWP). Blizzard R290 is easily replaceable and requires no on-site brazing.

- Electronically commutated (ECM) fan motors achieve rapid cooling with less energy consumption.
- Time-initiated and temperature-terminated auto defrost cycle for seamless operation. Large capacity, corrosion-resistant condenser and evaporator coils.
- · Self-maintaining, energy-efficient condensate drain pan requires no external drains or electric heaters.
- High performance, auto-reverse condenser fan motor supports compressor ventilation and condenser coil cleaning. Refer to owner's manual for full maintenance instructions.
- Pre-wired and ready to plug, 115V/60Hz/1Ph, NEMA 5-15P.

Cabinet Construction

- Heavy duty stainless steel countertop and rail with textured laminate, black vinyl exterior.
 Open spaced interior with no walls between compartments.
- · Galvanized steel interior walls and high quality stainless steel floor.
- · 1 3/4" thick high density polyurethane insulation.
- · Four pre-installed 5" swivel casters with locks on front set.

Lighting

· Energy efficient silicone coated and shatter-proof LED lighting provides bright, high color illumination with low heat output.

Doors

- Tinted stainless steel exterior with galvanized steel interior. 1 3/4" thick high density polyurethane insulation.
- Snap-in magnetic door gasket make cleaning and replacement an easy process.
- · High strength, recessed door handles.
- · Pre-installed door locks keep your items safe from theft

Draft Arms

· One single faucet, 3" diameter, stainless steel draft arm with matching air distributor. Fully insulated and NSF certified.

Temperature Control

- · Multi-function digital controller with easy to read LED display.
- Factory preset temperature, 35°F.
- Temperature setting range from 33°F to 54°F.
- Audible overheat protection alarm for compressor and condenser coil.

Options

- · Dual or triple faucet draft arms and matching air distributors.
- 3" or 5" swivel casters with locks.
 3.5" 6" height-adjustable and interchangeable legs.



Please visit our website for updated Energy Efficiency information

Ref/	Doors	Capacity		Refrigerant H	HP	HP Power	Amps	Crated	Exterior Dimensions		
Frz/Dual	Frz/Dual	Cu. Ft.	Barrels	nonigorant		V-Hz-Ph	Allipo	Weight	L	D	H*
REF	1	8	(1) 1/2	R-290	1/5	115-60-1	2.5	177 lbs (80kg)	23.5" (597mm)	32" (813mm)	39.375" (1000mm)

(†) Based on evaporating temperature of 23°F (-5°C) & condensing temperature of 131°F (55°C). (►) Product capacity is calculated based on standard industry figures. (↔) Reference plan view for clarification on caster/unit height. If dimensions and capacity are critical, please contact Everest Refrigeration. Blizzard R290 replacement is at the sole discretion of Everest Refrigeration. Specifications subject to change without notice.



NITRO COLD BREW COFFEE DISPENSER

ECF Series Model: ECF1

DIMENSIONAL DATA

	L	23.5" (597mm)
External Dimensions	D	32" (813mm)
	H*	39.375" (1000mm)
Crated Weight		177 lbs. (80kg)
Doors/Drawers/Lids		1
Max Weight Support (LBS)	-
STORAGE DATA		
Net Capacity Cu. Ft. 🏲		8
Shelves		-
Barrels		(1) 1/2
20 oz. Bottles		-
12 oz. Bottles		-
12 oz. Cans		-
8" Mugs		-
# of Pans (Top)		-
# of Pans (Drawer)		-
Dividers		-
Trays		-

ELECTRICAL DATA

Voltage	115-60-1
Full Load Amperage	2.5A
Feed Wires with Ground	3
Cord Length	9ft
NEMA Plug Type	I NEMA 5-15P

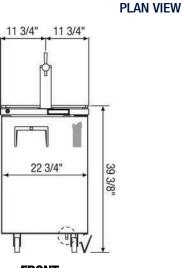
REFRIGERATION DATA

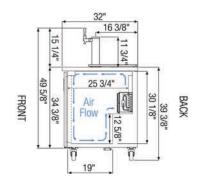
Compressor Mounting	Back
Refrigerant	R-290
Compressor HP	1/5
BTU/HR [†]	1655

KEY

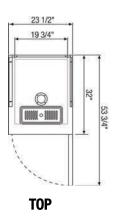
D	Door	R	Refrigerator	
L	Lid	REF	Refrigerator	
H	Half Door	F	Freezer	
FD	Full Door	FRZ	Freezer	
SD	Solid Door	DUAL	REF/FRZ Combo	
GD	Glass Door	DR	Drawer	

	Elevation	Right	Plan	3D	Back
KCL					





FRONT



SIDE

ACCESSORIES & OPTIONS

Part Number	Description
AJL03-00	Interchangeable Leg for Caster (Optional)
CASA3-01	3" Overall Height Caster Assembly - (2) Front (2) Rear
0CA01-00	Single Stout Faucet 304 Stainless Steel Coffee Draft Arm, NSF Certified
OCA02-00	Dual Stout Faucet 304 Stainless Steel Coffee Draft Arm, NSF Certified

(†)Based on evaporating temperature of 23°F (-5°C) & condensing temperature of 131°F (55°C). (►) Product capacity is calculated based on standard industry figures. (↔) Reference plan view for clarification on caster/unit height. If dimensions and capacity are critical, please contact Everest Refrigeration. Blizzard R290 replacement is at the sole discretion of Everest Refrigeration. Specifications subject to change without notice.