GLASS & SOLID COMBINATION HALF-DOOR UPRIGHT REACH-IN DUAL TEMP TOP MOUNT CONDENSING UNIT



EGSDH2

ES Series





Refrigeration System

- · Top mounted, self-contained condensing unit uses environmentally friendly, EPA-compliant R290 refrigerant with zero (0) Ozone Depletion Potential (ODP) and three (3) Global Warming Potential (GWP).
- · Electronically commutated (ECM) fan motors achieve rapid cooling with less energy consumption.
- · Full-length air duct and airflow guard ensure optimal cold air circulation.
- · Time-initiated and temperature-terminated auto defrost heater for freezers. Air defrost for
- · Large capacity, corrosion-resistant condenser and evaporator coils.
- Self-maintaining, energy-efficient condensate drain pan requires no external drains or electric heaters.
- · High performance, auto-reverse condenser fan motor supports compressor ventilation and condenser coil cleaning.
- · Pressure relief devices allow rapid cabinet re-entry.
- · Pre-wired and ready to plug, 115V/60Hz/1Ph, NEMA 5-15P.

Cabinet Construction

- · Heavy duty stainless steel interior / exterior with rounded corners for a hazard-free workspace.
- · Open spaced interior with no walls between compartments.
- · Galvanized steel top, bottom and rear.
- · 2.5" thick high density polyurethane insulation.
- · Four 5" swivel casters with locks on front set. Leg stabilizers standard.

Lighting

· Shielded LED bar lighting with on/off switch provides bright, high color illumination at lower heat output.

- ·Low emissivity double glass panes and matte finish aluminum door frames for glass doors.
- · Heavy duty stainless steel interior / exterior with 2.5" thick high density polyurethane insulation for solid doors.
- · Frame heaters prevent exterior moisture build up.
- · Self-closing with adjustable torsion system for a positive seal.
- · Snap-in magnetic door gaskets make cleaning and replacement an easy process.
- · Heavy duty, die-cast door handles for glass doors. High strength, recessed door handles for solid doors.
- · Pre-installed door locks keep your items safe from theft.

Shelving

- · Four epoxy coated, steel wire shelves per section.
- · Height adjustable stainless steel clips.

Temperature Control

- · Multi-function digital controller with easy to read LED display.
- · Factory preset temperature, 35°F for refrigerators and -4°F for freezers. Temperature setting range from 33°F to 54°F for refrigerators and -10°F to 54°F for freezers.
- · R290 models include audible overheat protection alarm for compressor and condenser coil.

Options

- · Additional shelving.
- \cdot 3" swivel casters with locks.
- · 3.5" 6" height-adjustable and interchangeable legs.

















Туре	Doors	Capacity	Shelves	Refrigerant	НР	Power	Amps	Crated	Exterior Dimensions		
- 71		Cu. Ft.		J		V-Hz-Ph		Weight	L	D	H*
DUAL	2(H)	11(R) 11(F)	4	R-290	1/2	115-60-1	5	356 lbs	29.25"	31.625"	74.25"

GLASS & SOLID COMBINATION HALF-DOOR UPRIGHT REACH-IN DUAL TEMP TOP MOUNT CONDENSING UNIT



EGSDH2

ES Series

DIMENSIONAL DATA

	L	29.25 in.		
External Dims.	D	31.625 in.		
	H*	74.25 in.		
Crated Weight		356 lbs.		
Doors/Drawers/	2(H)			
Max Weight Sup	port	-		

STORAGE DATA

Net Capacity Cu. Ft.	11(R) 11(F)
Shelves	4
Barrels	-
20 oz. Bottles	-
12 oz. Bottles	-
12 oz. Cans	-
8" Mugs	-
# of Pans (Top)	-
# of Pans (Drawer)	-
Dividers	-
Trays	-

ELECTRICAL DATA

Voltage	115-60-1
Full Load Amperage	5A
Feed Wires w/ Ground	3
Cord Length	9ft
NEMA Plug Type	(i) NEMA 5-15P

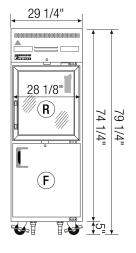
REFRIGERATION DATA

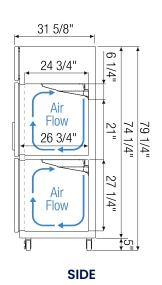
Compressor	Тор
Refrigerant	R-290
Compressor HP	1/2
BTU/HR [†]	3435

KEY

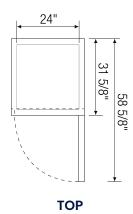
L L H F FD F SD S	L Lid H Half Door FD Full Door SD Solid Door		Refrigerator Refrigerator Freezer Freezer REF/FRZ Combo Drawer			
	Elevation	Right	Plan	3D	Back	

PLAN VIEW





FRONT



ACCESSORIES & OPTIONS

- Additional Shelving
- Contact Everest Refrigeration for more information.
- AJL03-00
- Interchangeable Leg for Caster (Optional)