SIDE MOUNT SANDWICH PREP. TABLE SIDE MOUNTED CONDENSING UNIT



EPR1





EP Series

Refrigeration System

- · Side mounted, self-contained and fully detachable Blizzard R290 condensing unit uses environmentally friendly, EPA-compliant R290 refrigerant with zero (0) Ozone Depletion Potential (ODP) and three (3) Global Warming Potential (GWP). Blizzard R290 is easily replaceable and requires no on-site brazing.
- · Electronically commutated (ECM) fan motors achieve rapid cooling with less energy consumption.
- · Full-length air duct ensures optimal cold air circulation.
- · Time-initiated and temperature-terminated auto defrost cycle for seamless operation.
- · Large capacity, corrosion-resistant condenser and evaporator coils.
- Self-maintaining, energy-efficient condensate drain pan requires no external drains or electric heaters.
- · High performance, auto-reverse condenser fan motor supports compressor ventilation and condenser coil cleaning.
- · Pressure relief devices allow rapid cabinet re-entry.
- · Pre-wired and ready to plug, 115V/60Hz/1Ph, NEMA 5-15P.

Cabinet Construction

- · Heavy duty stainless steel interior / exterior with rounded corners for a hazard-free workspace.
- · Open spaced interior with no walls between cabinet compartments.
- · Vented stainless steel panel between top pan area and cabinet catches food debris.
- · 16 gauge, high quality stainless steel worktop, lid and hood.
- · Galvanized steel bottom and rear.
- · 2.5" thick high density polyurethane insulation.
- · Four 5" swivel casters with locks on front set.

Lighting

· Energy efficient silicone coated and shatter-proof LED lighting provides bright, high color illumination with low heat output.

- · Heavy duty stainless steel interior / exterior.
- · 2.5" thick high density polyurethane insulation.
- · Frame heaters prevent exterior moisture build up.
- · Self-closing with adjustable torsion system for a positive seal.
- · Snap-in magnetic door gasket make cleaning and replacement an easy process.
- · High strength, recessed door handles.

Preparation Area

- · NSF certified polycarbonate 6" deep pans (see table for size and quantity).
- \cdot 1/2" thick, foam insulated lid keeps top pan area cold and prevents moisture build-up.
- · 12 1/4" deep cutting board is removable for ease of cleaning.

Shelving

- · Two epoxy coated, steel wire shelves per section.
- · Height adjustable stainless steel clips.

Temperature Control

- · Multi-function digital controller with easy to read LED display.
- · Factory preset temperature, 35°F. Temperature setting range from 33°F to 54°F.
- · Audible overheat protection alarm for compressor and condenser coil.

Options

- · NSF certified stainless steel double overshelf.
- · Additional shelving.
- · 3" swivel casters with locks.
- \cdot 3.5" 6" height-adjustable and interchangeable legs.



















Туре	Doors	Capacity	# of Pans	Shelves	Refriaerant	HP	Power	Amps	Crated	ted Exterior Dimensions		
Туре	20013	Cu. Ft.	# Of Falls	Sileives	Kemgeran	• • •	V-Hz-Ph		Weight	L	D	H*
REF	1	9	1/6x8	2	R-290	1/4+	115-60-1	3.5	268 lbs	35.625"	31.5"	37.5"

SIDE MOUNT SANDWICH PREP. TABLE SIDE MOUNTED CONDENSING UNIT



EPR1

EP Series

DIMENSIONAL DATA

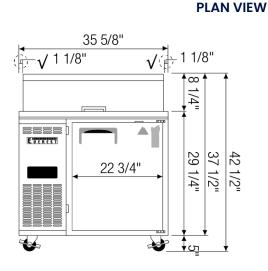
	L	35.625 in.	
External Dims.	D	31.5 in.	
	H*	37.5 in.	
Crated Weight	268 lbs.		
Doors/Drawers/	1		
Max Weight Sup	-		

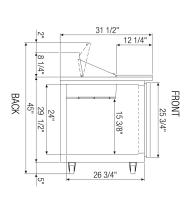
STORAGE DATA

Net Capacity Cu. Ft. 🟲	9
Shelves	2
Barrels	-
20 oz. Bottles	-
12 oz. Bottles	-
12 oz. Cans	-
8" Mugs	-
# of Pans (Top)	-
# of Pans (Drawer)	1/6x8
Dividers	-
Trays	-

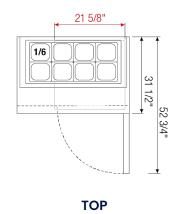
ELECTRICAL DATA

Voltage	115-60-1
Full Load Amperage	3.5A
Feed Wires w/ Ground	3
Cord Length	9ft
NEMA Plug Type	(1) NEMA 5-15P

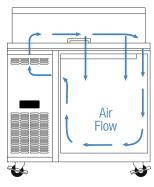




FRONT







AIRFLOW

REFRIGERATION DATA

Compressor	Side
Refrigerant	R-290
Compressor HP	1/4+
BTU/HR [†]	N/A

KEY

D L H FD SD GD	Door Lid Half Door Full Door Solid Door Glass Door		R REF F FRZ DUAL DR	Refriger Refriger Freezer Freezer REF/FRZ Drawer	,	
	Elevation		Right	Plan	3D	Back
KCL						

ACCESSORIES & OPTIONS

- Additional Shelving
- AJL03-00
- CASA3-01
- OS25-00
- Contact Everest Refrigeration for more information.
- Interchangeable Leg for Caster (Optional)
- 3" Overall Height Caster Assembly (2) Front (2) Rear
- Double overshelf (33" L x 13.5" D x 46" H). Adds 31" of height to unit.