UPRIGHT REACH-IN GLASS DOOR REFRIGERATOR TOP MOUNT CONDENSING UNIT



ESGRH4





ES Series

Refrigeration System

- ·Top mounted, self-contained and fully detachable Blizzard R290 condensing unit uses environmentally friendly, EPA-compliant R290 refrigerant with zero (0) Ozone Depletion Potential (ODP) and three (3) Global Warming Potential (GWP). Blizzard R290 is easily replaceable and requires no on-site brazing.
- · Electronically commutated (ECM) fan motors achieve rapid cooling with less energy consumption.
- · Full-length air duct and airflow guard ensure optimal cold air circulation.
- · Time-initiated and temperature-terminated auto defrost cycle for seamless operation.
- · Large capacity, corrosion-resistant condenser and evaporator coils.
- Self-maintaining, energy-efficient condensate drain pan requires no external drains or electric heaters.
- · High performance, auto-reverse condenser fan motor supports compressor ventilation and condenser coil cleaning.
- · Pressure relief devices allow rapid cabinet re-entry.
- · Pre-wired and ready to plug, 115V/60Hz/1Ph, NEMA 5-15P.

Cabinet Construction

- · Heavy duty stainless steel interior / exterior with rounded corners for a hazard-free workspace.
- · Open spaced interior with no walls between compartments.
- · Galvanized steel top, bottom and rear.
- \cdot 2.5" thick high density polyurethane insulation.
- · Four 5" swivel casters with locks on front set.

· Shielded LED bar lighting with on/off switch provides bright, high color illumination at lower heat output.

- · Low emissivity double glass panes reflect UV rays for efficient cooling.
- · Matte finish aluminum door frames.
- · Frame heaters prevent exterior moisture build up.
- · Self-closing with adjustable torsion system for a positive seal.
- · Snap-in magnetic door gasket make cleaning and replacement an easy process.
- · High strength, die-cast door handles.
- · Pre-installed door locks keep your items safe from theft (does not apply to models ESGRH2 and ESGRH4).

Shelving

- · Four epoxy coated, steel wire shelves per section.
- · Height adjustable stainless steel clips.

Temperature Control

- · Multi-function digital controller with easy to read LED display.
- · Factory preset temperature, 35°F. Temperature setting range from 33°F to 54°F.
- · Audible overheat protection alarm for compressor and condenser coil.

- · Additional shelving.
- · 3" swivel casters with locks.
- · 3.5" 6" height-adjustable and interchangeable legs.

















| Туре | Doors | Capacity Cu. Ft. | Shelves | Refrigerant | НР | Power V-Hz-Ph | Amps | Crated Weight | Exte L | rior Dimens D | ions H* |
|------|-------|---------------------|---------|-------------|-----|------------------|------|------------------|-----------|------------------|------------|
| REF | 4(H) | 48 | 8 | R-290 | 1/3 | 115-60-1 | 3 | 467 lbs | 49.625" | 31.625" | 74.25" |

UPRIGHT REACH-IN GLASS DOOR REFRIGERATOR TOP MOUNT CONDENSING UNIT



ESGRH4

ES Series

DIMENSIONAL DATA

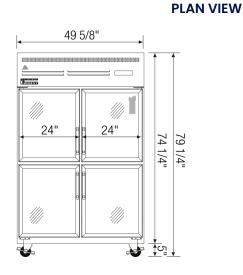
| | L | 49.625 in. | |
|----------------|----------|------------|--|
| External Dims. | D | 31.625 in. | |
| | H* | 74.25 in. | |
| Crated Weight | 467 lbs. | | |
| Doors/Drawers/ | 4(H) | | |
| Max Weight Sup | - | | |

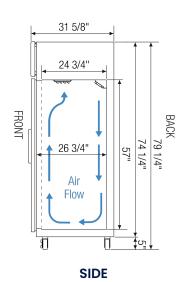
STORAGE DATA

| Net Capacity Cu. Ft. 🟲 | 48 |
|------------------------|----|
| Shelves | 8 |
| Barrels | - |
| 20 oz. Bottles | - |
| 12 oz. Bottles | - |
| 12 oz. Cans | - |
| 8" Mugs | - |
| # of Pans (Top) | - |
| # of Pans (Drawer) | - |
| Dividers | - |
| Trays | - |

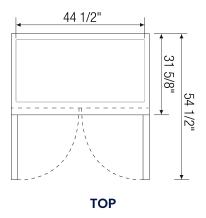
ELECTRICAL DATA

| Voltage | 115-60-1 |
|----------------------|----------------|
| Full Load Amperage | 3A |
| Feed Wires w/ Ground | 3 |
| Cord Length | 9ft |
| NEMA Plug Type | (i) NEMA 5-15P |





FRONT



REFRIGERATION DATA

| Compressor | Тор |
|---------------------|-------|
| Refrigerant | R-290 |
| Compressor HP | 1/3 |
| BTU/HR [†] | 1907 |

KEY

| D L H FD SD GD | Lid Half Door Full Door Solid Door | | R REF F FRZ DUAL DR | Refrigerator Refrigerator Freezer Freezer REF/FRZ Combo Drawer | | |
|-------------------------------|---------------------------------------|-----------|------------------------------------|---|----|------|
| | | Elevation | Right | Plan | 3D | Back |
| KC | | | | | | |

ACCESSORIES & OPTIONS

- Additional Shelving
- AJL03-00
- CASA3-01
- Contact Everest Refrigeration for more information.
- Interchangeable Leg for Caster (Optional)
- 3" Overall Height Caster Assembly (2) Front (2) Rear