

| PROJECT   |  |
|-----------|--|
| ITEM NO:  |  |
| QUANTITY: |  |

## **Stainless Steel Work Tables**

## Stainless Steel Undershelf Series

#### **FEATURES & CONSTRUCTION:**

- Top is fabricated with 1-1/2" rounded edge on both working sides and flat edge on both ends.
- Table top edges formed with hemmed edges to provide extra rigidity and safe to touched finished.
- Reinforced table top with sound deadened hatch channels.
- Adjustable undershelf secure to leg with aluminum die cast clamp.
- All exposed welded areas smooth polished to brush finish sanitary #4.
- Welded leg socket for removable table legs.
- All tables shipped K.D. and easily assembled.



#### **MATERIAL:**

TOP: 18 Gauge Stainless Steel - 400 series SHELF: 18 Gauge Stainless Steel - 400 series

LEG: 15/8" Stainless Steel Tubing, Stainless Steel Leg Socket

1" Adjustable Stainless Steel Bullet Feet

| Stainless Steel Undershelf Series |   |            |            |            |            |            |  |
|-----------------------------------|---|------------|------------|------------|------------|------------|--|
|                                   | W | 14"        | 18"        | 24"        | 30"        | 36"        |  |
| L                                 |   | MODEL NO.  |            |            |            |            |  |
| 24"                               |   | SMT-1424S  | SMT-1824S  | SMT-2424S  | SMT-3024S  |            |  |
| 30"                               |   | SMT-1430S  | SMT-1830S  | SMT-2430S  | SMT-3030S  |            |  |
| 36"                               |   | SMT-1436S  | SMT-1836S  | SMT-2436S  | SMT-3036S  | SMT-3636S  |  |
| 48"                               |   | SMT-1448S  | SMT-1848S  | SMT-2448S  | SMT-3048S  | SMT-3648S  |  |
| 60"                               |   | SMT-1460S  | SMT-1860S  | SMT-2460S  | SMT-3060S  | SMT-3660S  |  |
| 72"                               |   | SMT-1472S  | SMT-1872S  | SMT-2472S  | SMT-3072S  | SMT-3672S  |  |
| 84"                               |   | SMT-1484S  | SMT-1884S  | SMT-2484S  | SMT-3084S  | SMT-3684S  |  |
| 96"                               |   | SMT-1496S  | SMT-1896S  | SMT-2496S  | SMT-3096S  | SMT-3696S  |  |
| 108"                              |   | SMT-14108S | SMT-18108S | SMT-24108S | SMT-30108S | SMT-36108S |  |
| 120"                              |   | SMT-14120S | SMT-18120S | SMT-24120S | SMT-30120S | SMT-36120S |  |
|                                   |   |            |            | <u> </u>   |            |            |  |



Rolled Rim Edge Front And Rear Reinforced with Hemmed Edge

**NSF** Certified



Hatch Channel Supported



Aluminum Die Cast Clamp For Adjustable Under Shelf



Stainless Steel Bullet Feet 1" Adjustable

SAPPHIRE

SAPPHIRE MANUFACTURING

Tel:718-543-2111 Fax:718-543-2121

info@sapphiremanufacturing.com
WWW.SAPPHIREMANUFACTURING.COM

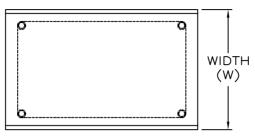
Rev. 11/16



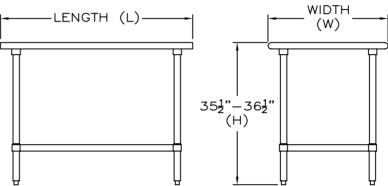
| PROJECT   |  |
|-----------|--|
| ITEM NO:  |  |
| QUANTITY: |  |

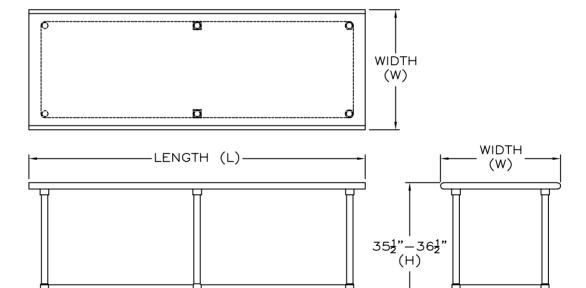
## **Stainless Steel Work Tables**

# Stainless Steel Undershelf Series









Specifications subject to change without notice.

All dimensions are typical (Tolerance 1/2").



SAPPHIRE MANUFACTURING

Tel:718-543-2111 Fax:718-543-2121

info@sapphiremanufacturing.com
WWW.SAPPHIREMANUFACTURING.COM

Rev. 11/16